




ELIE SAAB RESIDENCES

HYDE PARK


ELIE SAAB X GII

FULL FLOOR PLANS



GROUND FLOOR 4 APARTMENTS



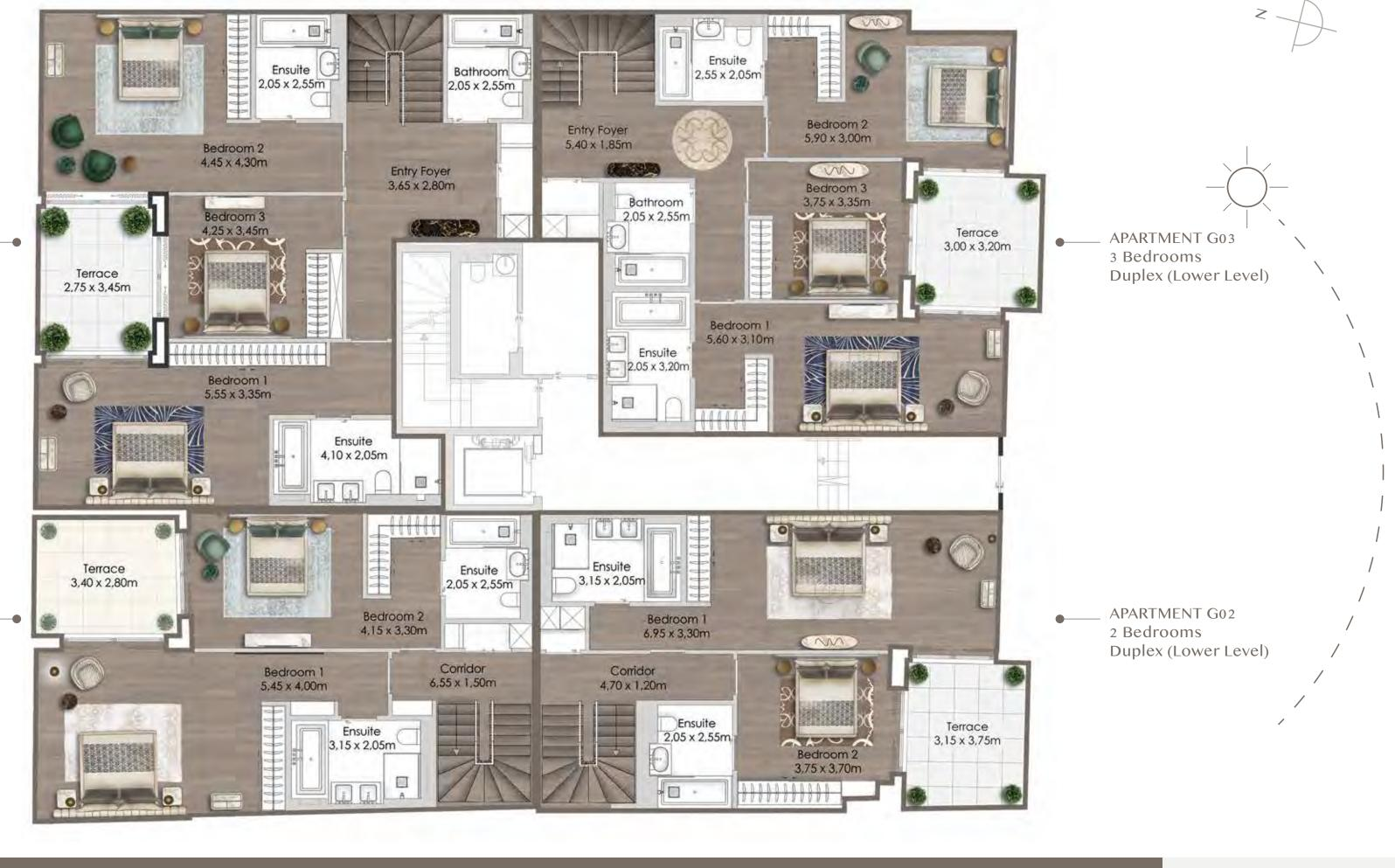



LOWER GROUND FLOOR

4 APARTMENTS

APARTMENT G04 ____ 3 Bedrooms Duplex (Lower Level)

APARTMENT G01 _ 2 Bedrooms Duplex (Lower Level)



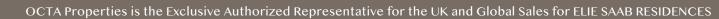


FIRST FLOOR 3 APARTMENTS

2 Bedrooms


2 Bedrooms

Ensuite 2,55 x 2,13m 1.90 x 2,15m Great Room & Dining Area 4,55 x 4,90m Bathroom 2,05 x 2,55m Powder Kitchen Room 2,75 x 4,15m Bedroom 1 .65 x 1,75m 5,75 x 3,50m Entry Foyer 7,19 x 1,20m Entry APARTMENT 103 _____ Entry 103 Foyer Bedroom 2 .20x7,50m APARTMENT 102 3,35 x 3,60m 2 Bedrooms Entry 102 Great Room & Dining Area 5,65 x 7,10m 2,60 × 3,00 Bedroom 1 5.45 x 3.30m Ensuite 2,50 x 2,10m Bedroom 2 3,90 x 3,40m Ensuite 2,55 x 2,05m Bedroom 2 4,20 x 3,40m APARTMENT 101 _____ Great Room Entry Foyer Dining Area 5,85 x 1,15m 6,60 x 4,95m Bedroom 1 5,60 x 3,75m Kitchen Walk in Ensuite Closet 2.05 x 3,15m 1,80x2,15r



Views towards

Hyde Park



SECOND FLOOR 3 APARTMENTS





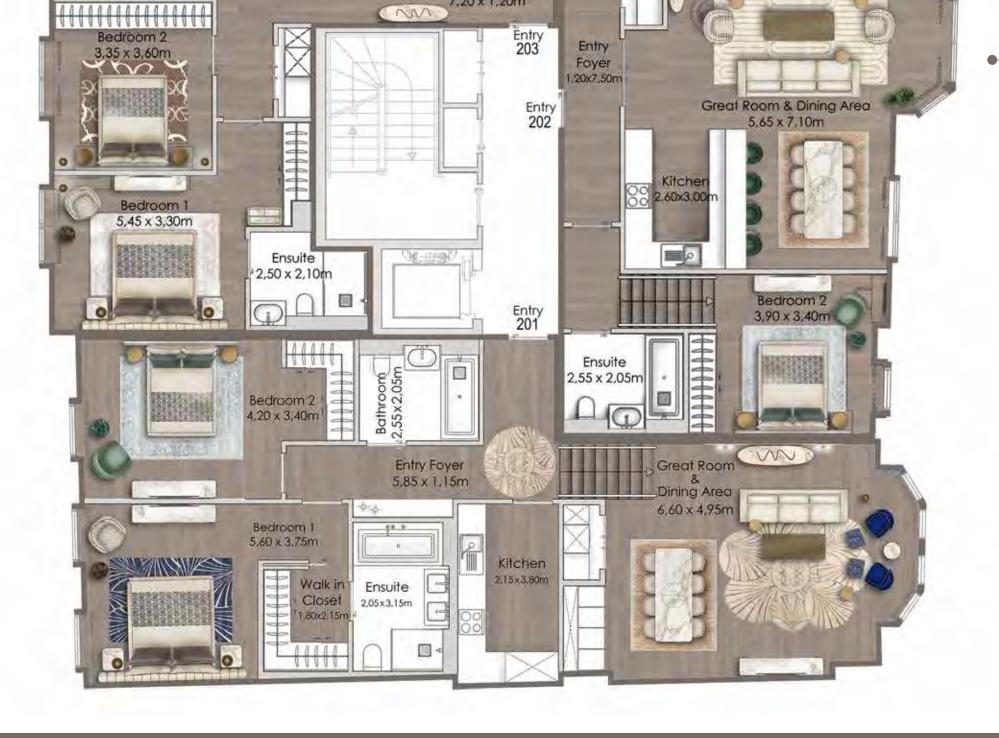
APARTMENT 202 2 Bedrooms

Views towards Hyde Park

APARTMENT 201 ____ 2 Bedrooms

APARTMENT 203

2 Bedrooms



Bathroom 2,05x2,55m

Powder

Room

Entry Foyer 7,20 x 1,20m

1,65 x 1,75m

Bedroom 1

5,75 x 3,50m


Kitchen

2,75 x 4,15m

OCTA Properties is the Exclusive Authorized Representative for the UK and Global Sales for ELIE SAAB RESIDENCES

ELIE SAAB x GII


Great Room & Dining Area 4,55 x 4,90m




THIRD FLOOR 2 APARTMENTS

■ . 4444444 Storage Walk in Room Kitchen Closet Bathroom C Ensuite . 5,45 x 3,20m ,45x2,60m 1,80 x 2,90m 2,05 x 3,20m 2,05 x 2,55m 4444444 Bedroom 1 5,95 x 3,65m Entry Foyer 6,55 x 1,20m APARTMENT 301 Entry 301 3 Bedrooms Great Room & Dining Area 8,30 x 7,50m 10000000000000000000 Bedroom 2 5,40 x 4,10m 0 Ensuite 2,45 x 2,10m Entry 302 Bedroom 1 Entry Foyer 5,55 x 1,20m APARTMENT 302 _____ 1 Bedrooms Bathroom 2,05 x 2,55m FOR FLAT 201 Kitchen 2,80 x 2,95m -101 101 do Great Room 4,90 x 4,10m





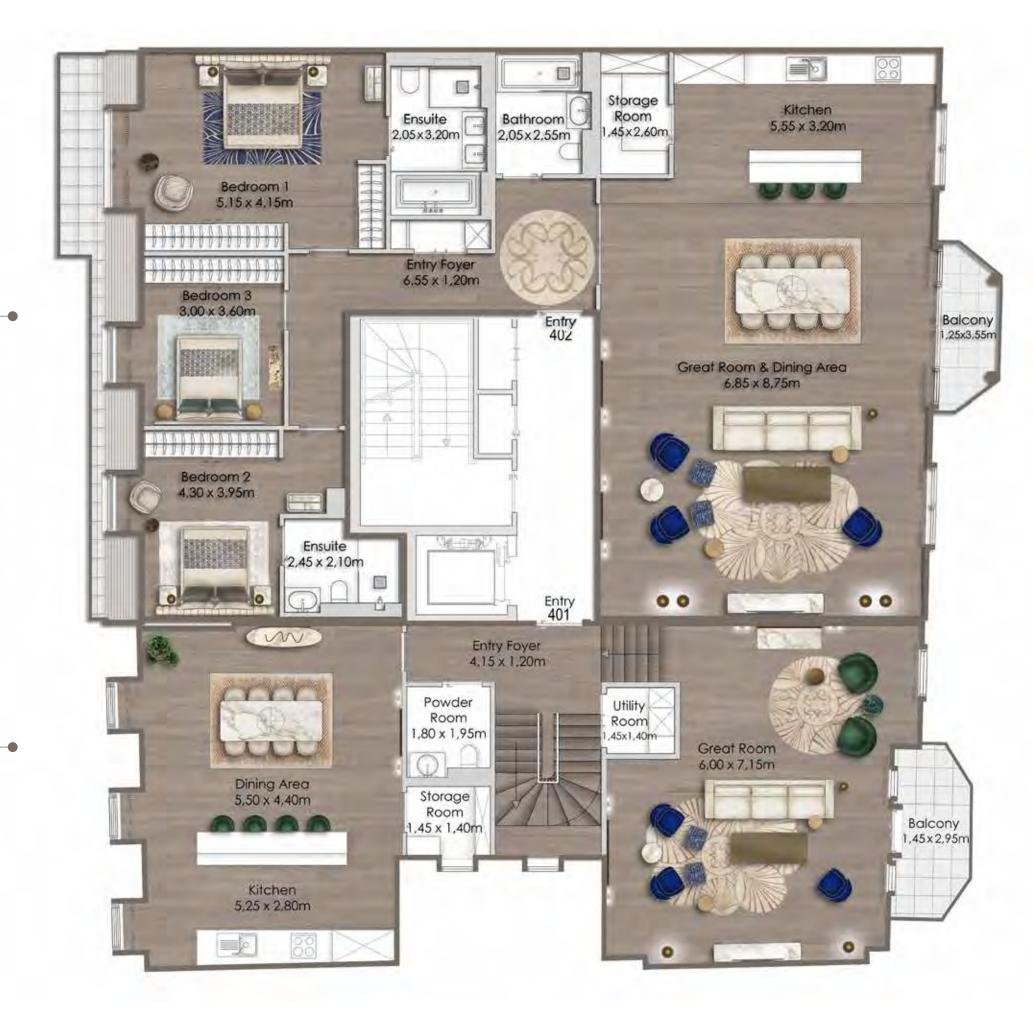


FOURTH FLOOR


2 APARTMENTS


APARTMENT 402 _____ 3 Bedrooms

APARTMENT 401 3 Bedrooms Duplex (Lower Level)









FIFTH FLOOR 2 APARTMENTS PENTHOUSE FLOOR

APARTMENT 501 _____

3 Bedrooms

Duplex Penthouse
(Lower Level)

APARTMENT 401 _____


3 Bedrooms

Duplex (Upper Level)









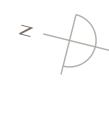
SIXTH FLOOR 1 APARTMENT PENTHOUSE FLOOR


APARTMENT 501

3 Bedrooms


Duplex Penthouse
(Upper Level)







INDIVDUAL UNIT FLOOR PLANS



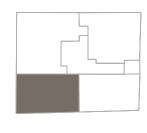
APARTMENT G01 2 BEDROOMS

Total Area: 132 sq m | 1419 sq ft Terrace LGF: 9.52 sq m | 102.47 sq ft Terrace GF: 14.6 sq m | 157.15 sq ft

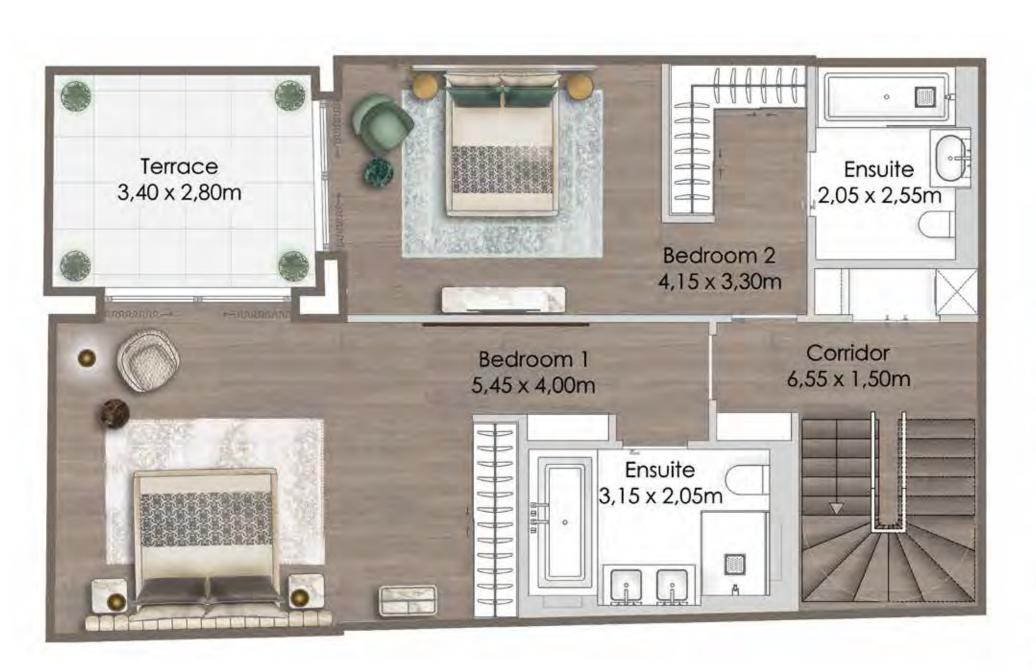









KEY PLAN



DUPLEX LOWER GROUND FLOOR



DUPLEX GROUND FLOOR



APARTMENT G02 2 BEDROOMS

Total Area: 118 sq m | 1 274 sq ft Terrace LGF: 11.81 sq m | 127.12 sq ft Terrace GF: 11.25 sq m | 121.09 sq ft

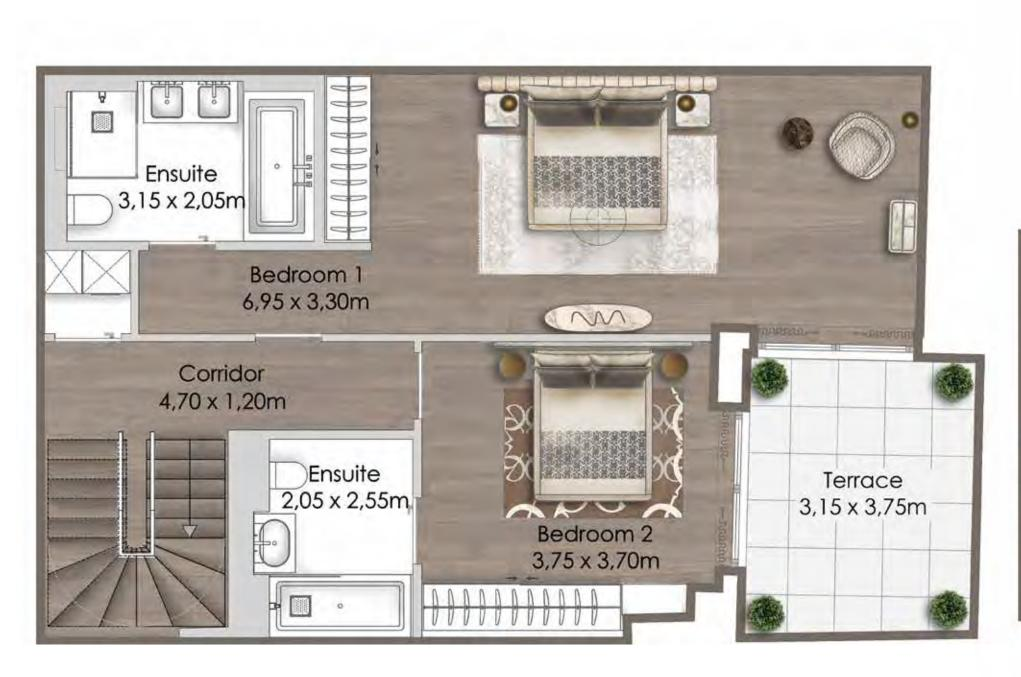








KEY PLAN




DUPLEX LOWER GROUND FLOOR



DUPLEX GROUND FLOOR



Views towards Hyde Park



APARTMENT G03 3 BEDROOMS

Total Area: 164 sq m | 1 769 sq ft Terrace LGF: 9.6 sq m | 103.33 sq ft Terrace GF: 12.75 sq m | 137.24 sq ft









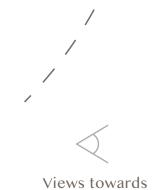
KEY PLAN




DUPLEX LOWER GROUND FLOOR



DUPLEX GROUND FLOOR



Hyde Park



APARTMENT G04 3 BEDROOMS

Total Area: 198 sq m | 2 135 sq ft Terrace LGF: 9.48 sq m | 102.04 sq ft Terrace GF1: 11.62 sq m | 125.07 sq ft Terrace GF2: 11.62 sq m | 125.07 sq ft












KEY PLAN



DUPLEX LOWER GROUND FLOOR



DUPLEX GROUND FLOOR



APARTMENT 101 2 BEDROOMS

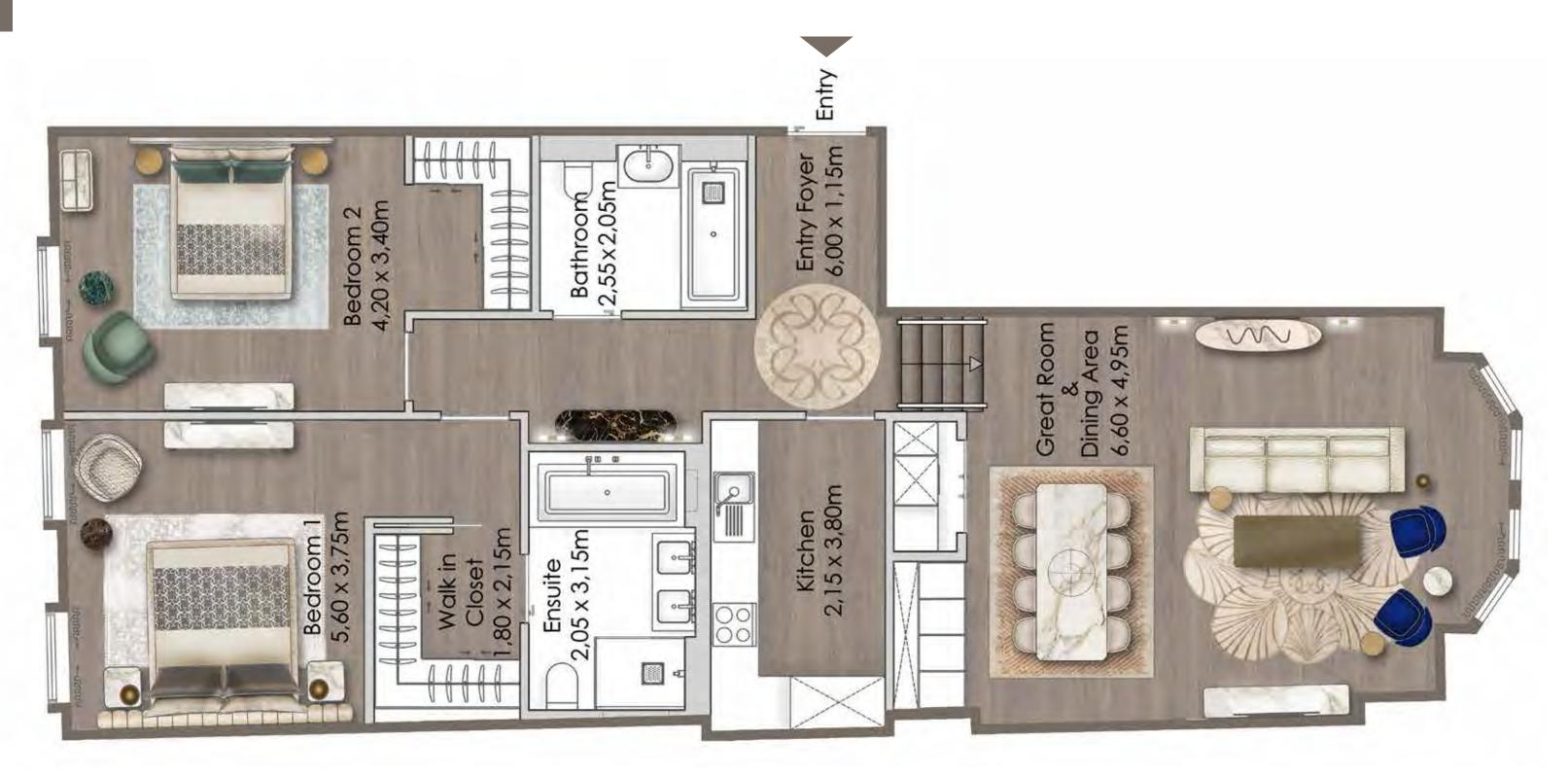
Total Area: 108 sq m | 1 167 sq ft


2 2






KEY PLAN





OCTA Properties is the Exclusive Authorized Representative for the UK and Global Sales for ELIE SAAB RESIDENCES

Hyde Park



APARTMENT 102 2 BEDROOMS

Total Area: 110 sq m | 1 184 sq ft






KEY PLAN



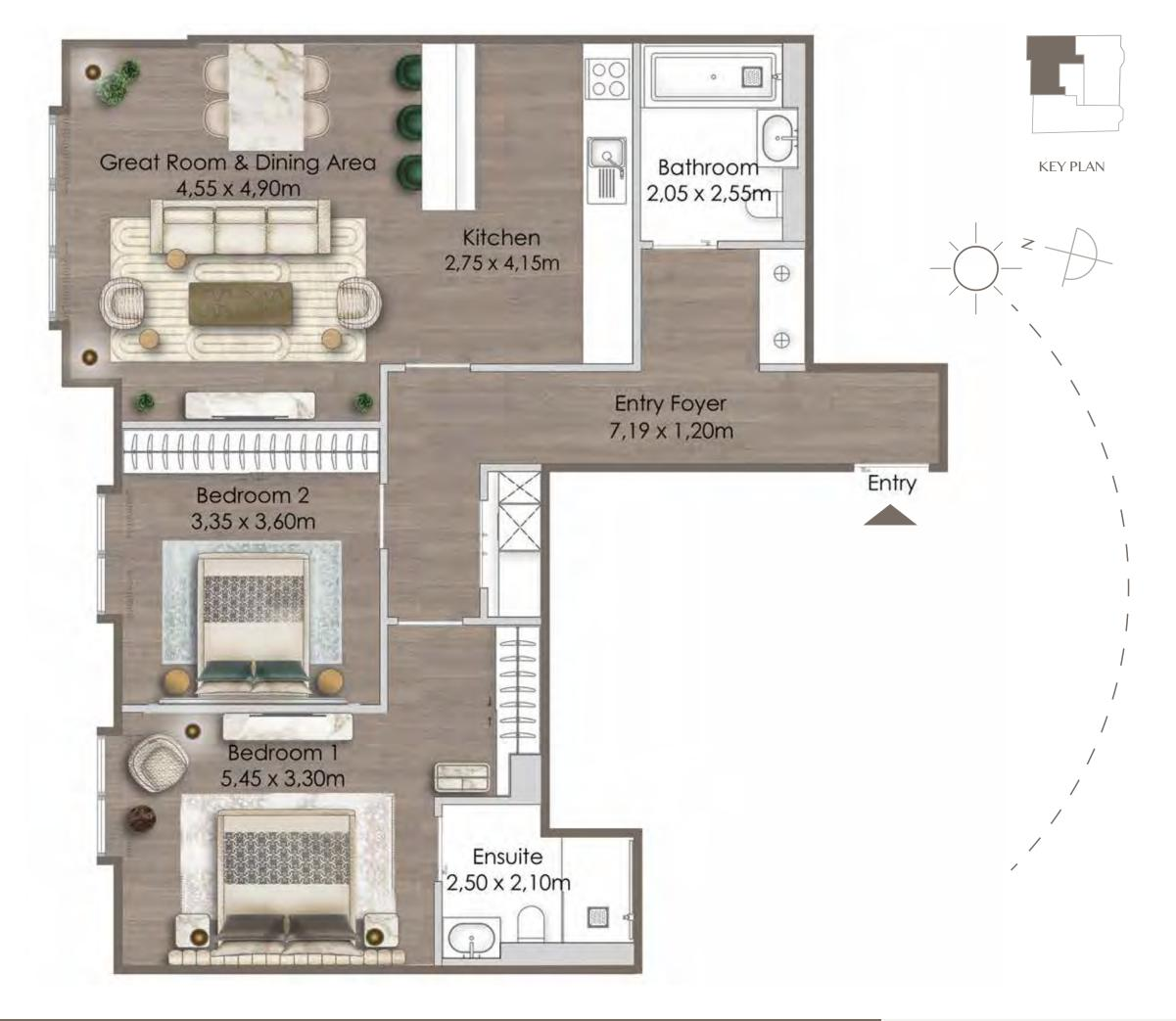





APARTMENT 103 2 BEDROOMS

Total Area: 93 sq m | 996 sq ft







APARTMENT 201 2 BEDROOMS

Total Area: 108 sq m | 1 165 sq ft

2 2









KEY PLAN





Views towards Hyde Park



APARTMENT 202 2 BEDROOMS

Total Area: 111 sq m | 1 195 sq ft








KEY PLAN





Views towards

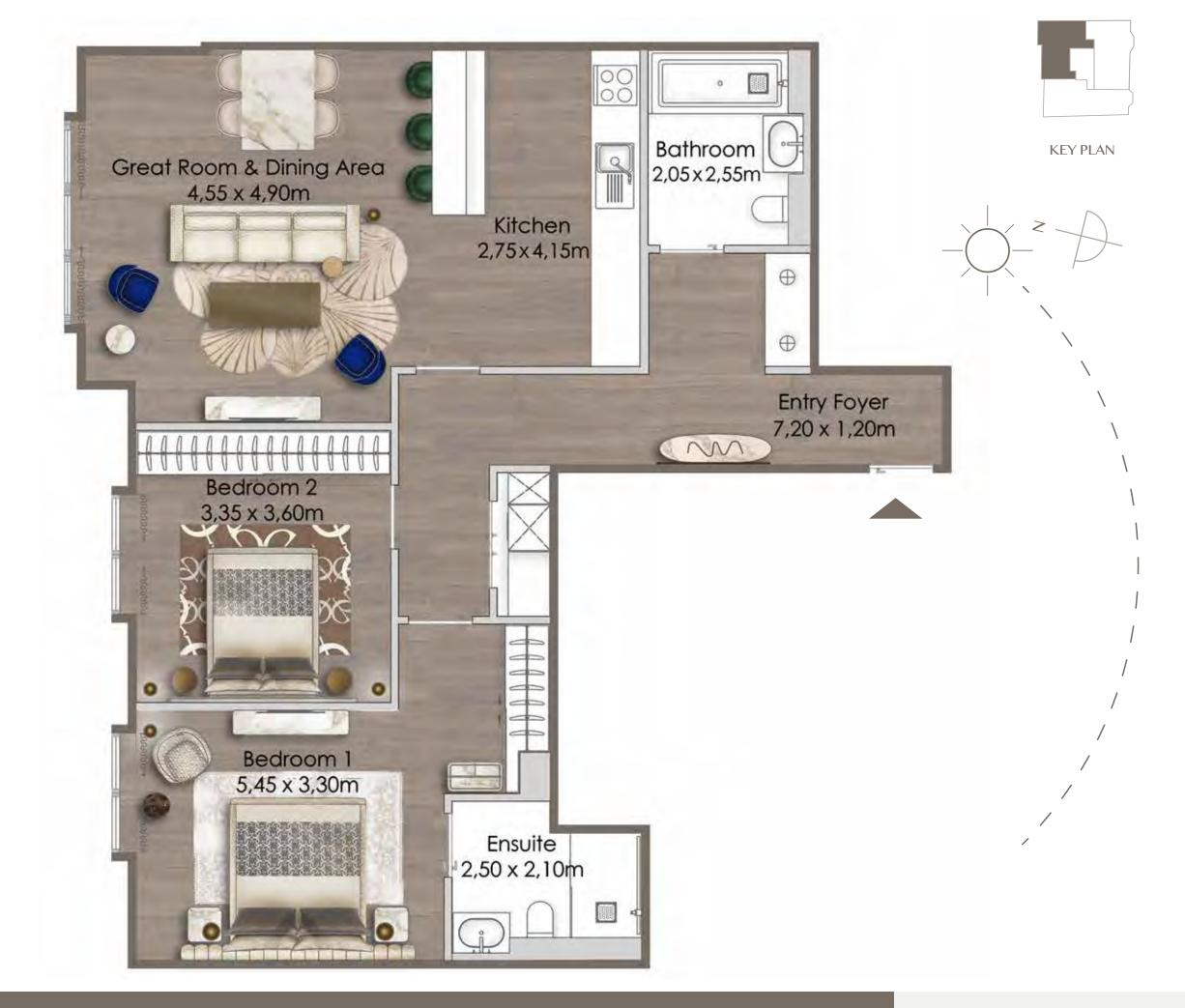



APARTMENT 203 2 BEDROOMS

Total Area: 93 sq m | 996 sq ft

2








SIGNATURE RESIDENCES



KEY PLAN



APARTMENT 301
3 BEDROOMS + STORAGE

Total Area: 181 sq m | 1946 sq ft

3






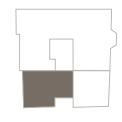




Views towards Hyde Park



SIGNATURE RESIDENCES

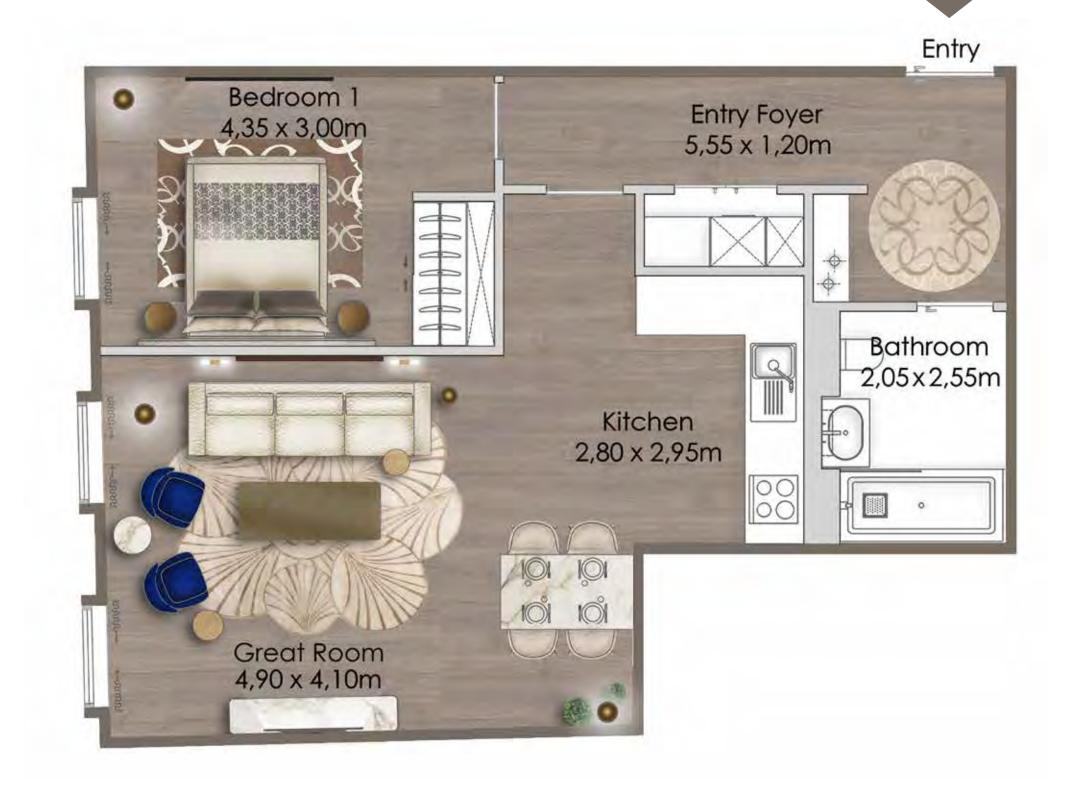


APARTMENT 302 1 BEDROOM


Total Area: 64 sq m | 686 sq ft







Views towards Hyde Park



SIGNATURE RESIDENCES
3 BEDROOM DUPLEX

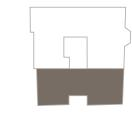
APARTMENT 401 3 BEDROOMS + STORAGE DUPLEX WITH BALCONY Total Area: 196 sq m | 2 106 sq ft Balcony Level 4: 4.27 sq m | 46 sq ft



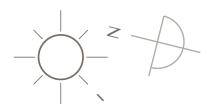


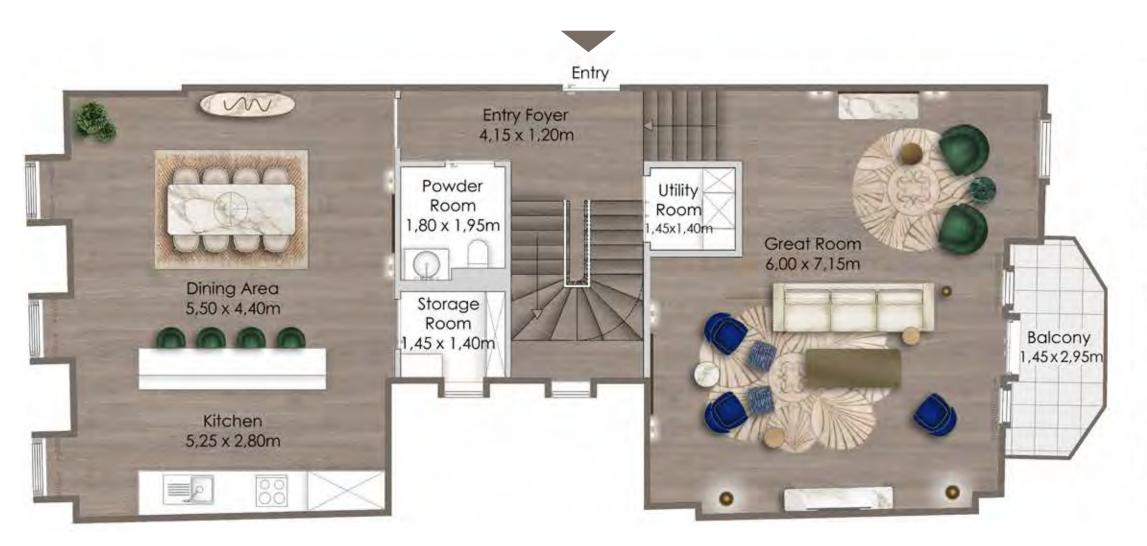


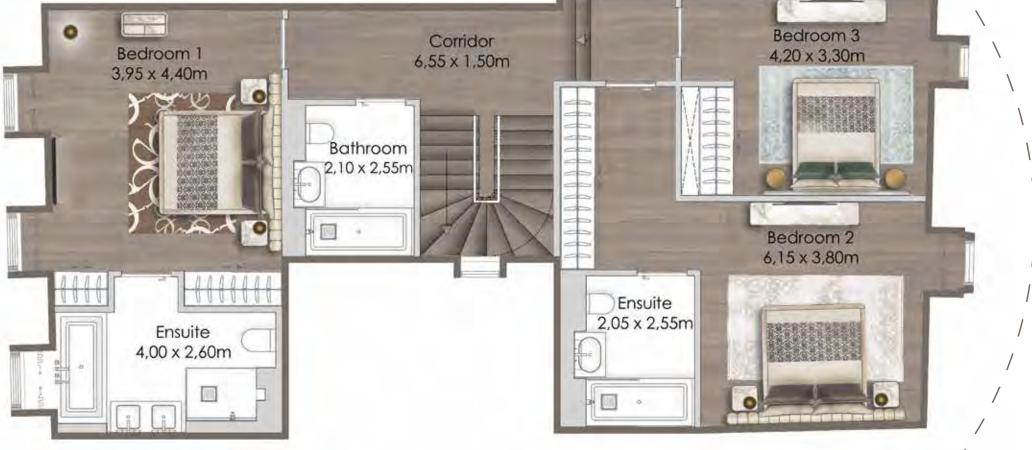




KEY PLAN








LEVEL 4

LEVEL 5






SIGNATURE RESIDENCES 3 BEDROOM DUPLEX



KEY PLAN



APARTMENT 402
3 BEDROOMS + STORAGE

DUPLEX WITH BALCONY

Total Area: 172 sq m | 1 852 sq ft Balcony: 4.43 sq m | 47.68 sq ft


3



3 |



Views towards Hyde Park



SIGNATURE PENTHOUSE

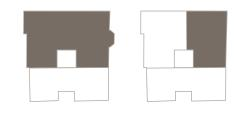
APARTMENT 501
3 BEDROOMS
DUPLEX PENTHOUSE

Total Area: 181 sq m | 1952 sq ft Balcony Level 5: 4.3 sq m | 4.28 sq ft Terrace Level 6: 34.51 sq m | 371.5 sq ft

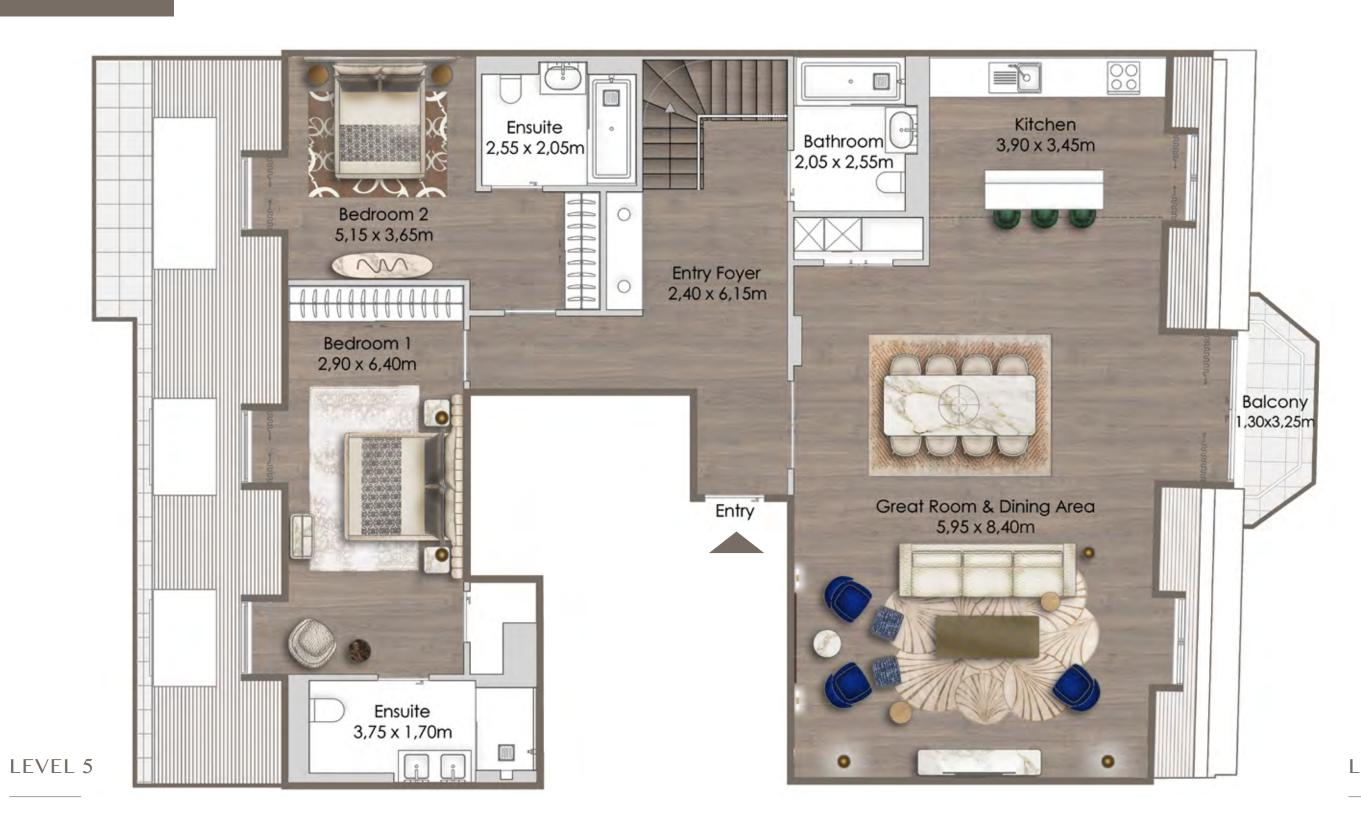








KEY PLAN





CONTACT US

Phone: +971 4 425 2780

WhatsApp: +971 50 394 4914

Email: info@christiesrealestatedubai.com

ELIE SAAB RESIDENCES ELIE SAAB X GII