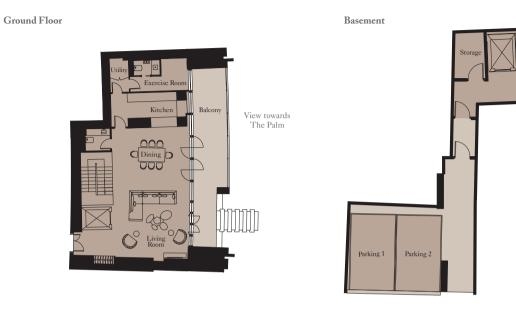


# GARDEN SUITE FLOOR PLANS

Unit: TH5



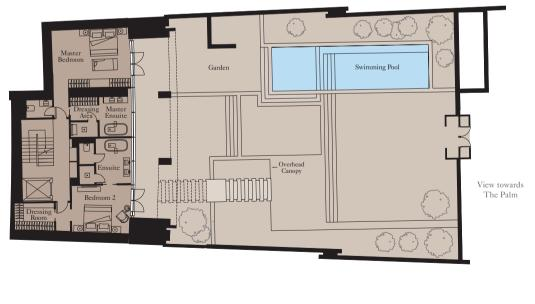
N

Ground Floor		
Kitchen	4.2m x 2.4m	13'9" x 7'10"
Living/Dining	10.0m x 5.9m	32'10" x 19'4"
Exercise Room	2.5m x 1.7m	8'2" x 5'7"

Lower Ground		
Master Bedroom	5.8m x 3.8m	19'0" x 12'6"
Bedroom 2	4.5m x 3.5m	14'9" x 11'6"

Total Area	334 sq m	3,598 sq ft
Balcony	38 sq m	405 sq ft
Garden	496 sq m	5,335 sq ft

#### Lower Ground

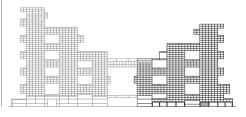


-82



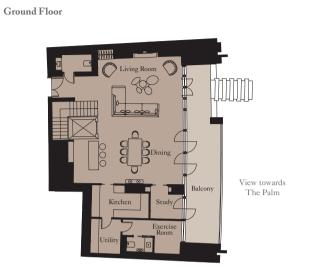


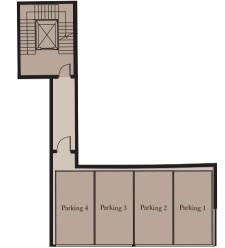




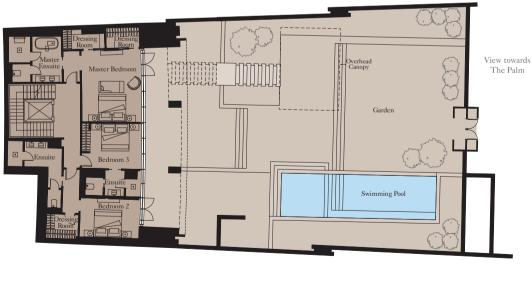
#### Unit: TH4

Basement





#### Lower Ground







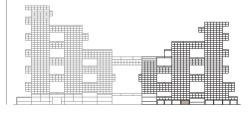
 $\mathbf{N}(\mathbf{R})$ 

Lower Ground		
Master Bedroom	5.4m x 4.5m	17'9" x 14'9"
Bedroom 2	4.5m x 2.9m	14'9" x 9'6"
Bedroom 3	3.8m x 3.4m	12'6" x 11'2"

Total Area	364 sq m	3,921 sq ft
Balcony	38 sq m	405 sq ft
Garden	494 sq m	5,317 sq ft

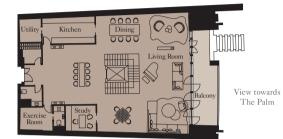




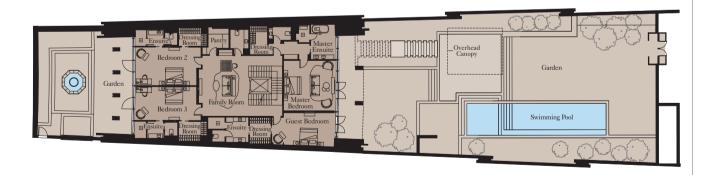


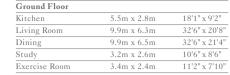
Unit: TH8

Ground Floor



Lower Ground





Lower Ground		
Family Room	6.4m x 4.8m	21'0" x 15'9"
Master Bedroom	5.4m x 5.3m	17'9" x 17'5"
Bedroom 2	6.4m x 3.5m	21'0" x 11'6"
Bedroom 3	6.4m x 4.0m	21'0" x 13'1"
Guest Bedroom	6.7m x 3.5m	22'0" x 11'6"

Total Area	554 sq m	5,966 sq ft
Balcony	29 sq m	316 sq ft
Gardens	696 sq m	7,490 sq ft



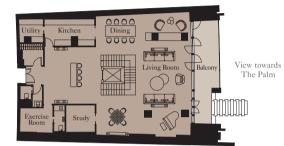




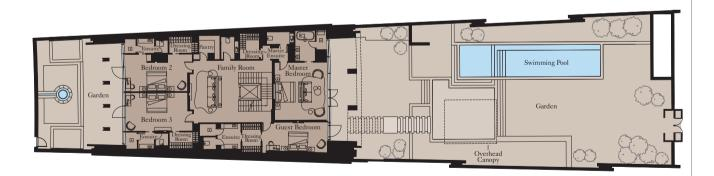


Unit: TH7

Ground Floor



Lower Ground





N

Lower Ground		
Family Room	6.5m x 4.6m	21'4" x 15'1"
Master Bedroom	6.1m x 5.6m	20'0" x 18'4"
Bedroom 2	6.5m x 3.8m	21'4" x 12'6"
Bedroom 3	6.5m x 4.0m	21'4" x 13'1"
Guest Bedroom	7.0m x 3.0m	23'0" x 9'10"

Total Area	553 sq m	5,957 sq ft
Balcony	29 sq m	311 sq ft
Gardens	696 sq m	7,496 sq ft







 $\mathbf{S}$ 

Unit: TH6

Ground Floor



Lower Ground



 Ground Floor

 Kitchen
 4.2m x 3.3m
 13'9" x 10'10"

 Living Room
 9.9m x 6.0m
 32'6" x 19'8"

 Dining
 9.9m x 5.0m
 32'6" x 16'5"

 Study
 5.9m x 4.3m
 19'4" x 14'1"

NC

Lower Ground		
Family Room	6.5m x 5.7m	21'4" x 18'8"
Master Bedroom	5.9m x 4.8m	19'4" x 15'9"
Bedroom 2	5.1m x 4.4m	16'9" x 14'5"
Bedroom 3	7.1m x 2.9m	23'4" x 9'6"
Guest Bedroom	5.8m x 4.2m	19'0" x 13'9"
Exercise Room	4.0m x 2.6m	13'1" x 8'6"

Total Area	609 sq m	6,557 sq ft
Balcony	38 sq m	405 sq ft
Gardens	745 sq m	8,023 sq ft





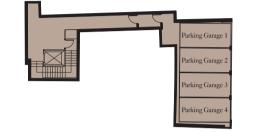


8

Unit: TH1

Basement

Exercise 11 CB Room Balcony Compared Balcony Living Room Utility Kitchen Dining Cocoo



Lower Ground

Ground Floor

Bedroon 2 Bedroon 3 



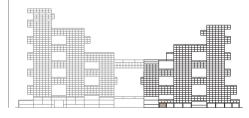
N

Lower Ground		
Family Room	6.4m x 4.9m	21'0" x 16'1'
Master Bedroom	5.4m x 5.4m	17'9" x 17'9"
Bedroom 2	6.9m x 4.0m	22'8" x 13'1'
Bedroom 3	6.9m x 3.8m	22'8" x 12'6'
Guest Bedroom	5.4m x 3.4m	17'9" x 11'2'

Total Area	614 sq m	6,606 sq ft
Balcony	27 sq m	288 sq ft
Gardens	696 sq m	7,496 sq ft

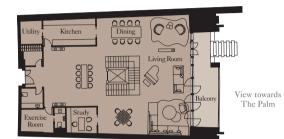


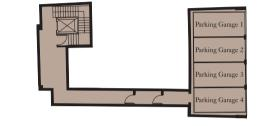




Unit: TH2

Basement





N

Ground Floor Kitchen	5.5m x 2.7m	18'1" x 8'10"
Living Room	9.9m x 6.3m	32'6" x 20'8"
Dining	9.9m x 6.4m	32'6" x 21'0'
Study	2.7m x 2.7m	8'10" x 8'10'
Exercise Room	3.4m x 2.4m	11'2" x 7'10'

Lower Ground		
Family Room	6.4m x 4.8m	21'0" x 15'9"
Master Bedroom	5.6m x 5.4m	18'4" x 17'9"
Bedroom 2	7.1m x 3.9m	23'4" x 12'10'
Bedroom 3	7.1m x 3.8m	23'4" x 12'6"
Guest Bedroom	6.7m x 3.4m	22'0" x 11'2"

Total Area	617 sq m	6,645 sq ft
Balcony	29 sq m	312 sq ft
Gardens	694 sq m	7,475 sq ft

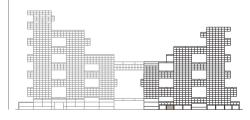
Lower Ground

Ground Floor

Bedroom 3 Bedroom 2 Bedroom 3 Bedroo









Unit: TH3

View towards The Palm Dining Exercise Living Room



Basement



Ground Floor



Ground Floor Kitchen 4.1m x 3.3m 13'5" x 10'10" Living Room 10.0m x 7.0m 32'10" x 23'0" Dining 9.8m x 4.1m 32'2" x 13'5" 7.1m x 4.4m 23'4" x 14'5" Study 13'1" x 8'6" Exercise Room 4.0m x 2.6m

NR

Lower Ground		
Family Room	6.6m x 5.8m	21'8" x 19'0"
Master Bedroom	5.9m x 4.7m	19'4" x 15'5"
Bedroom 2	5.3m x 4.2m	17'5" x 13'9'
Bedroom 3	7.0m x 2.8m	23'0" x 9'2"
Guest Bedroom	7.0m x 4.3m	23'0" x 14'1"

Total Area	654 sq m	7,045 sq ft
Balcony	38 sq m	405 sq ft
Gardens	748 sq m	8,050 sq ft





